
Great Valley Parkway, Suite 160

Malvern, PA 19355

8,038 SF Available for Lease

Office Space





5 Great Valley Parkway, Suite 160

Malvern, PA 19355

This property draws you in with its elegant 3-story atrium lobby. Located next door to the shops and living quarters at Atwater, this building is walkable to many amenities and just a short drive from additional restaurants, hotels, daycare facilities, tennis courts, Valley Creek Township Park, The Grove, Uptown Worthington, and the Chester Valley Trail.

Located in the Keystone Innovation Zone, this property includes easy access to the PA Turnpike, Routes 202, 30, & 401, and public transportation.

Property Highlights


Building Owner: Workspace Property Trust

Total Building Size: 65,044 Square Feet

Branding: Excellent Visibility Off Front Entrance

Outdoor Amenities:

Paver Patio & Electric Car Charging



8,038 SF Available for Lease

Office Space

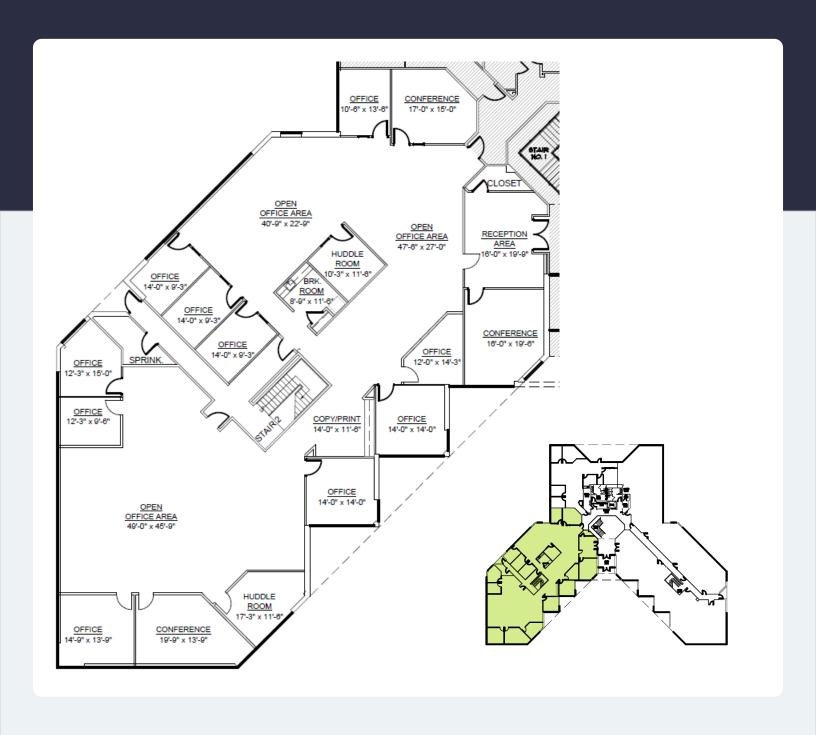
5 Great Valley Parkway, Suite 160

Malvern, PA 19355



8,038 SF Available for Lease

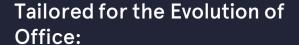
Office Space





Spaces for the Way Work Happens Today.

These beautifully designed themes inspire creativity and encourage productivity. Whether you are looking for 1,000 square feet or 100,000 square feet, our in-house design & development team can deliver a turnkey office solution.



- "A La Carte" or "On Demand" Furniture Packages Avaliable
- Plug & Play IT Packages Available



Scan here to learn more about our premium theme selects.







